Barings Latin America Fund



FUND FACTS

Fund Size (NAV USDm) 234.5

> Inception Date April 5, 1993

DomiciledIreland, UCITS Fund

Dealing Frequency
Daily

Management Company Baring International Fund Managers (Ireland) Limited

Investment Manager
Baring Asset Management
Limited

Share Classes USD/EUR (distributing)

Distribution Frequency Annual

> Base Currency USD

Benchmark² MSCI Latin America 10/40 (Total Net Return) Index

PORTFOLIO MANAGERS

Michael Simpson, CFA 25 years of experience

Luis Alves de Lima 18 years of experience

FEBRUARY 2024 / FACTSHEET



- The Fund invests primarily in equity securities of companies incorporated in, or having a significant proportion of their assets or other interests in, or carrying on their principal business in or from, Latin America.
- The Fund is subject to risks, such as investment, equities and equity-related instruments, liquidity, counterparty, currency risks and the risks of investing in small and mid-capitalisation companies.
- The Fund's investment may be concentrated in Latin American countries and the value of the Fund may be more volatile. Investing in emerging markets may involve increased risks, including liquidity, currency/currency control, political and economic uncertainties, legal and taxation, settlement, custody and volatility risks.
- 4. Dividends may be paid out of unrealised capital gains at the discretion of the Managers which would effectively represent paying dividend out of capital. This amounts to a return or withdrawal of part of an investor's original investment or any capital gains attributable to that original investment. Payment of dividends may result in an immediate reduction of the net asset value of the Fund per unit.
- 5. Investors may suffer substantial loss of their investments in the Fund.

OBJECTIVE

The Barings Latin America Fund (The "Fund") is an actively managed equity strategy. The investment objective of the Fund is to achieve long-term capital growth primarily through investment in a diversified portfolio of Latin American equity securities.

STRATEGY

Identify investment opportunities through a differentiated and innovative investment process using fundamental, bottom-up analysis.

PERFORMANCE %	Class A (Net) ¹	Benchmark ²	CALENDAR YEAR PERFORMANCE %	Class A (Net) ¹	Benchmark ²
February 2024	-1.75	-0.13	2023	31.59	34.05
3 Months	2.41	2.80	2022	9.04	8.86
Year to Date	-6.13	-5.11	2021	-7.79	-7.75
1 Year	20.90	23.10	2020	-11.35	-13.78
3 Years (Annualised)	11.00	12.23	2019	17.90	17.97
3 Years (Cumulative)	36.75	41.36			
5 Years (Annualised)	3.42	3.25			
5 Years (Cumulative)	18.30	17.32			

PAST PERFORMANCE IS NOT NECESSARILY INDICATIVE OF FUTURE RESULTS.

Source: Morningstar/Barings. An investment entails a risk of loss. Performance is shown in USD on a NAV per share basis, with gross income reinvested. If the investment return is denominated in currency other than USD/HKD, USD/HKD based investors are exposed to fluctuations in the exchange rate of the relevant currency against USD/HKD. Unless otherwise stated, all portfolio figures within this factsheet are as of the end of the month shown at the top of the front page.

- 1. Performance based on Class A USD Inc Share.
- The benchmark is the MSCI Latin America 10/40 (Total Net Return) Index. From 1 May 2008 to 31
 December 2019 the benchmark was the MSCI Latin America 10/40 (Total Gross Return) Index. Please
 note that the use of a benchmark index is for comparative purposes only.

The fund name was changed as of 30 April 2018 from Baring Latin America Fund to Barings Latin America Fund. The investment objective of the Fund remains unchanged.

* Morningstar Rating as of previous month end, please refer to page 3 for additional detail.

Barings Latin America Fund



EQUITY PLATFORM¹

Barings manages USD381+ billion of equities, fixed income, real estate, and alternative assets globally

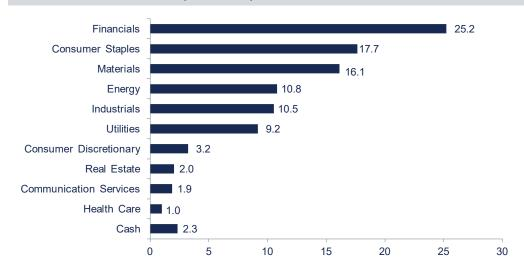
We focus on building highconviction, research-driven equity solutions for our clients. We have a long history of being early investors in new and established markets.

- Global Equities
- **Emerging Markets** Equities
- Small-Cap Equities

Equities investor base includes financial institutions, pensions, foundations and endowments and wholesale distributors

CHARACTERISTICS^{2,3} **BARINGS LATIN AMERICA FUND** Number of Holdings Active Share (%) 40.30 Off Benchmark (%) 13.50 Tracking Error (%) (3Y Ann) 5.63 Information Ratio (3Y Ann) 0.12 Standard Deviation (3Y Ann) 22.99 Alpha (3Y Ann) 1.62 Beta (Ex Ante) 0.97 Av. Market Cap (USDb) 33.73

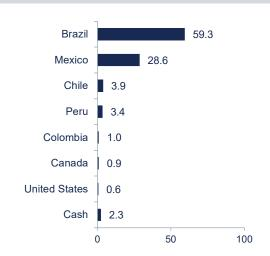
TOP SECTOR WEIGHTING (% OF NAV)3




TOP HOLDINGS (% OF NAV)3

Petroleo Brasileiro	9.40
Vale	6.08
Wal-Mart de Mexico SAB de CV	4.79
Itausa SA Pfd	4.61
Fomento Economico Mexicano SAB de CV Units Cons. O	4.37
Itau Unibanco	4.01
Banco Bradesco	3.96
Centrais Eletricas Brasileiras SA-Eletrobras Pfd	3.72
0011110110 210111000 21001101100	3.72

TOP COUNTRY WEIGHTING (% OF NAV)3





Prospectus





- Source: Barings, assets as of 31 December 2023.
- Risk statistics based on gross performance.
- As of 29 February 2024.



TO LEARN MORE PLEASE CONTACT YOUR LOCAL BARINGS TEAM

Asia-Pacific based enquiries:

apac.info@barings.com

CLASS A FEE SCHEDULE		CLASS A ACTIVE IDS			
Investment Size	Fees	Name	ISIN	Bloomberg	Lipper
Initial: €3,500/USD5,000 Subsequent: €500/USD500	Initial: up to 5.00% Annual Management Fee: 1.25%	EUR INC USD INC	IE0004851022 IE0000828933	BRGLAME ID BRGLAMI ID	60013068 60000665

Please refer to prospectus for additional information. Please contact your distributor for all other share classes available for local subscriptions.

Note: ©2024 Morningstar. All Rights Reserved. The information contained herein: (1) is proprietary to Morningstar and/or its content providers; (2) may not be copied or distributed; and (3) is not warranted to be accurate, complete or timely. Neither Morningstar nor its content providers are responsible for any damages or losses arising from any use of this information. Past performance is no guarantee of future results.

Barings Latin America Fund Class A USD Inc Share was rated against the following numbers of EAA Fund Latin America Equity investments over the following time periods: 197 investments in the last three years, 178 investments in the last five years, and 134 investments in the last ten years. Past performance is no guarantee of future results.

Morningstar Rating is for Class A USD Inc Share only; other classes may have different performance characteristics.

This document is not intended as an offer or solicitation for the purchase or sale of any financial instrument. This document has been prepared for informational purposes only and is not intended to provide, and should not be relied on for, accounting, legal or tax advice.

Investment involves risks. Past performance is not indicative of future performance. Please refer to the offering documents for the details of the Fund and all the risk factors. Investors should not only base on this document alone to make investment decisions.

For Singapore Investors: The Fund is registered as a restricted foreign scheme in Singapore. The offering document of the Fund has not been registered as a prospectus with the Monetary Authority of Singapore. Accordingly, statutory liability under the Securities and Futures Act, Chapter 289 of Singapore (the "SFA") in relation to the content of prospectus would not apply. This document is only distributed to (i) institutional investors, and (ii) accredited investors and other relevant persons in Singapore in accordance with section 304 and 305 of the SFA, or any other applicable provision of the SFA. Barings Singapore Pte. Ltd. (202036975R)

This document is issued by Baring Asset Management (Asia) Limited. It has not been reviewed by the Securities and Futures Commission of Hong Kong.

Baring Asset Management (Asia) Limited - 35/F Gloucester Tower, 15 Queen's Road Central, Hong Kong

CONTACT US (Calls may be recorded and monitored): +852 2841 1411 www.barings.com